

DESIGNER SINKS & BASINS

NEW COLLECTION BY MEGANITE[®]

World Class Material Since 1976 www.meganite.com

> BS-407 Sink in M007 Mt. Carrara with M023 Charcoal Concrete Vanity Top



MEGANITE

LUXURY MARBLE INSPIRED SINKS AND BASINS

We believe innovation in solid surface sinks have stagnated and our team took actions to make designs more humane and beautiful.

The new Meganite sinks and basins range is specifically designed for commercial spaces as well as residential applications. The 17 specification-driven models combine natural stone patterns with elegant yet functional shapes to create a breakthrough series. Designers and home users are no longer limited to solid whites. Now you can create a hygienic space with today's top trending colors.

In addition to beautiful colors and customized shapes, the Meganite sinks are made with purpose and functionality in mind. Our industrial engineers disassembled today's designs and re-imagined them for the future. We broke boundaries and made the Medical Sinks Series' ADA compliant sinks wall-mounted. This new way of thinking instantly creates more clearance for mobility.


We did not stop at medical sinks. Again, our engineers made sensible and hygienic innovations in the Trough Sink Series. We made every trough sink healthier by designing rounded inside edges to eliminate dirt buildup. This adjustment is a much more hygienic design than the traditional straight seams in most trough sinks.

Take a close look at our sinks and enjoy every design detail.

HEALTHCARE COLLECTION

Meganite meets the demands of today's healthcare environments with its versatility, durability, thermoformability, and easy maintenance, unlocking design possibilities for healthcare architects and designers.

Thermoformability allows integration for surface tops and sinks, offering a smooth, curved, and seamless design free of crevices which capture dirt, promoting a clean and hygienic environment in which limits mold and bacteria growth.



AVAILABLE COLORS



- ADA-compliant when installed properly per ADA guidelines.
- Only wallmount basins comes with wallmount installation kit.
- Installers to complete tap hole.
- Further technical information is available at meganite.com

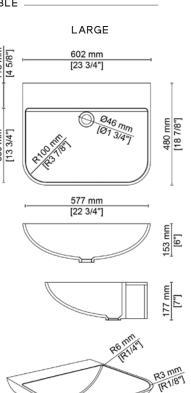
Installation Type:

wallmount

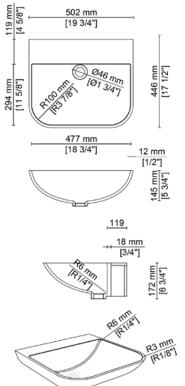
• under vanity top

ADA Compliance





MED004 W 🗛



MED002

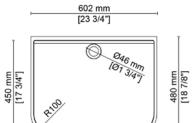


SIZES AVAILABLE

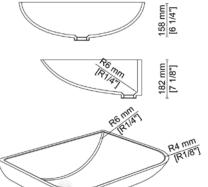
400 mm [15 3/4"]

148 mm [5 7/8"]

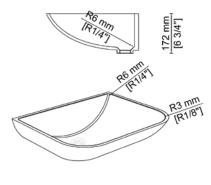








MED005 🖤 🗛



STANDARD

502 mm [19 3/4"]

477 mm [18 3/4"]

370 mm [14 5/8"]

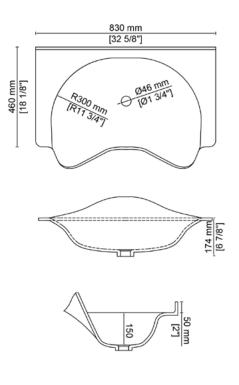
Core Inn I

MED003 🖤

SPECIAL DESIGN MED001

MED001 is a strategically designed surgical sink which is higher at the sides to prevent water from splashing onto surgical attire during the scrub procedure. Sterile team members will also have limited contact to any surfaces during and after performing their hand and arm scrub. It is designed to meet high hygiene demand for scrub procedure in healthcare spaces.





MED001 🕤

- Installers to complete tap hole.
- Further technical information is available at meganite.com

AVAILABLE COLORS

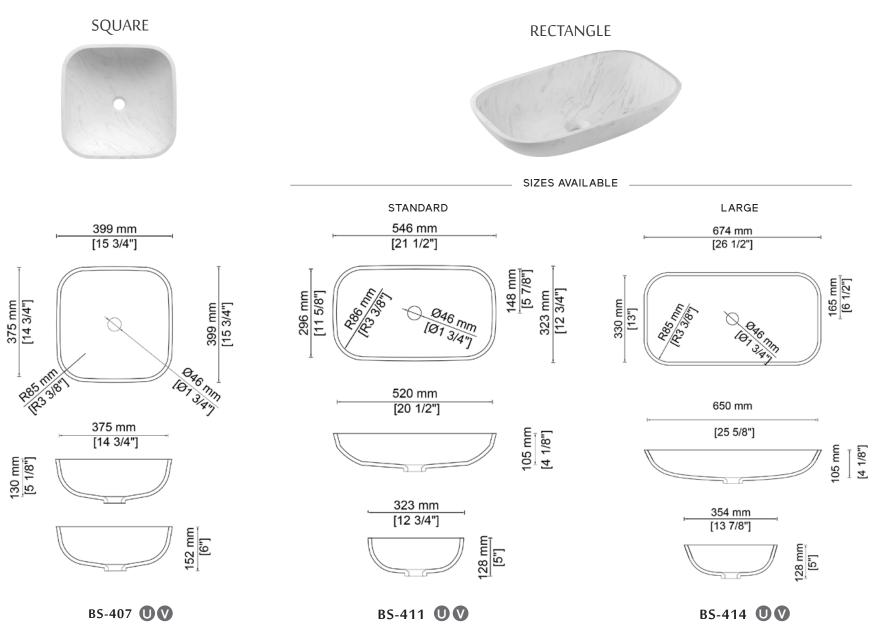


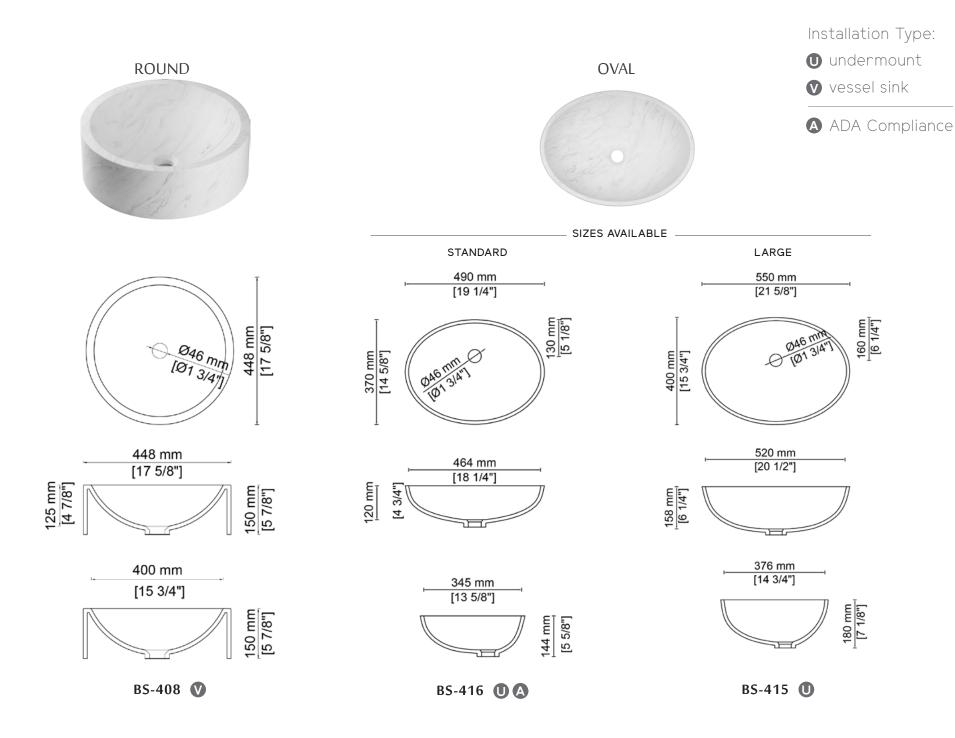




U undermount

V vessel sink







AVAILABLE COLORS



- Installers to complete tap hole.
- Further technical information is available at meganite.com

TROUGH COLLECTION

The Trough Collection has specially taken into consideration the edges. We made inside edges rounded to limit dirt buildup. This design instantly makes the whole sink more hygienic. We also included matching back wall support as a design option for a seamless integration and continuous design.



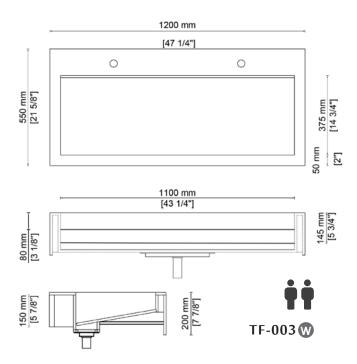
Straight-cut-edges: promotes bacterial growth Meganite's rounded edge: Easy to clean and limit bacterial growth

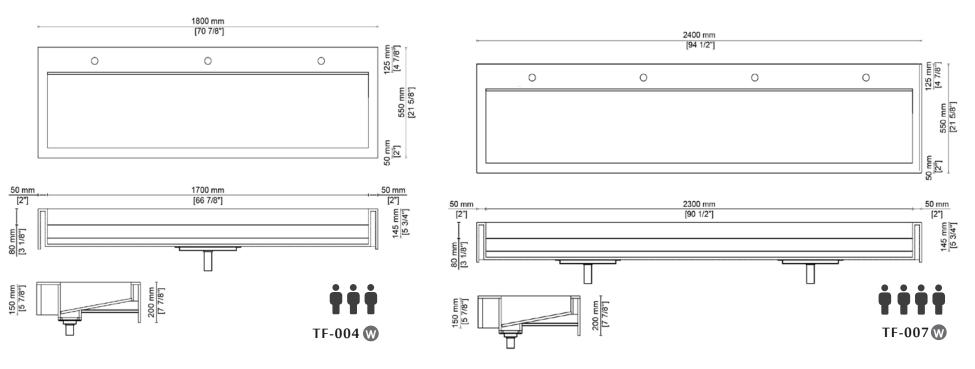
- All trough collection comes with wallmount installation kit.
- Installers to complete tap hole.
- Further technical information is available at meganite.com





Installation Type: wallmount





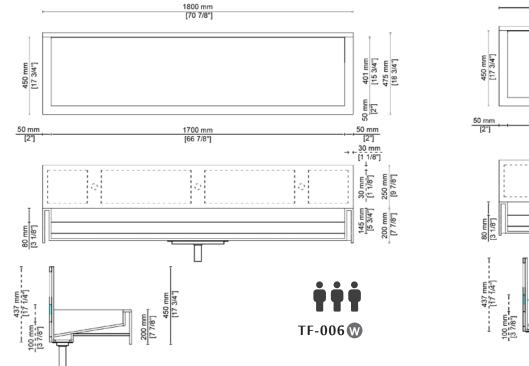
TROUGH COLLECTION

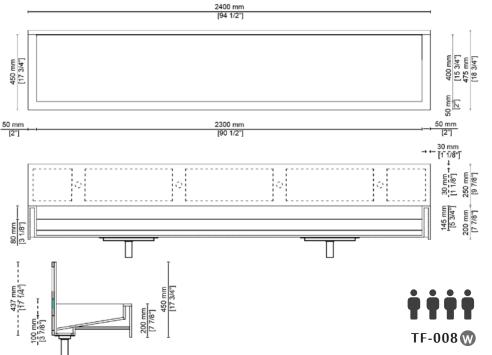
MATCHING BACK WALL SUPPORT OPTION FOR A SEAMLESS INTEGRATION AND CONTINUOUS DESIGN.

1200 mm [47 1/4"] 475 mm [18 3/4"] 450 mm [17 3/4"] 50 mm [2"] 50 mm [2"] -+ -- 30 mm [1 1/8"] 50 mm [2"] 1100 mm [43 1/4"] TF-005 🗰 125 mm [4 7/8"] 30 mm -[1 1/8"][→] 250 mm [9 7/8"] <u>200 mm</u> 77/87 [17 3/47] [17 3/47] 145 mm [5 3/4"] 200 mm _100 mm [3 7/8"] 80 mm [3 1/8"]

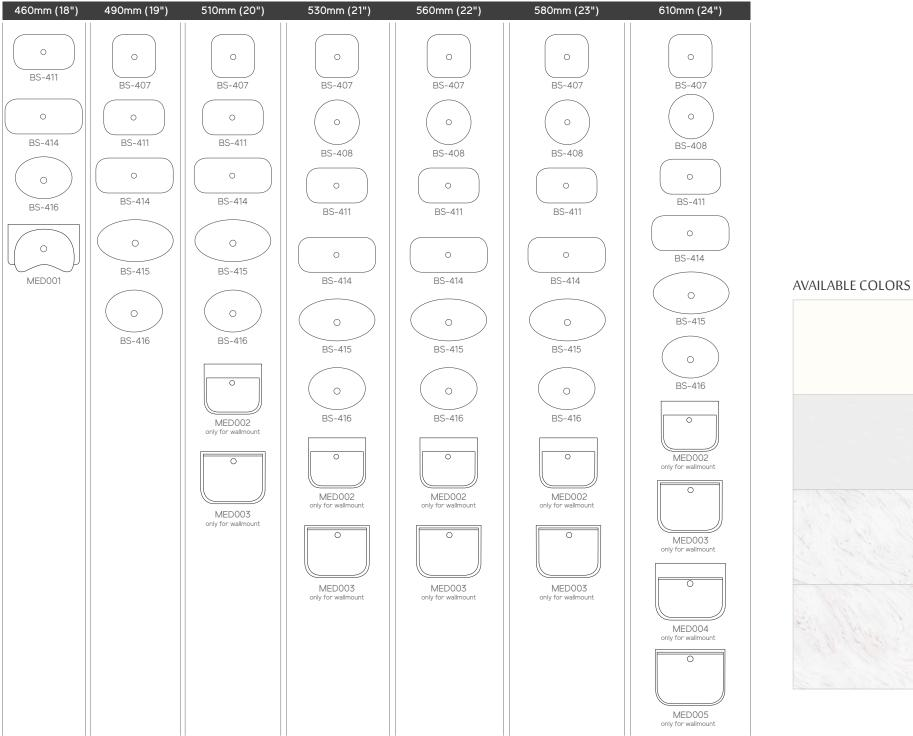
Installation Type:

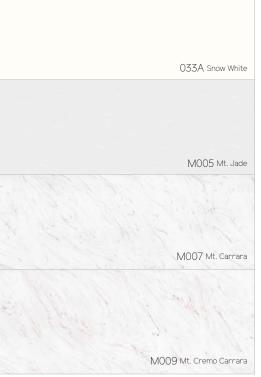
wallmount





WHICH SINK WILL FIT YOUR SPACE







Facebook

Pinterest Instagram

NOTES :

- 1. Photos of Meganite color samples can look different from actual color samples. Each color represented although close to reality, should be considered purely indicative due to print limitations. Color appearance will vary based on lighting conditions and angle of review. Meganite cannot be held responsible if the end product has slight aesthetical difference.
- 2. Actual product measurement may vary \pm 5mm due to product enhancement.
- 3. Movement Series contains random movement patterns. Final color may vary from photos and actual color samples.

BS-416 Sink in M009 Mt. Cremo Carrara with M021 Shadow Concrete Vanity Top and Wall Cladding

MEGANITE[®] Acrylic Solid Surface

SINKS & BASINS

Contact Us: info@meganite.com www.meganite.com



